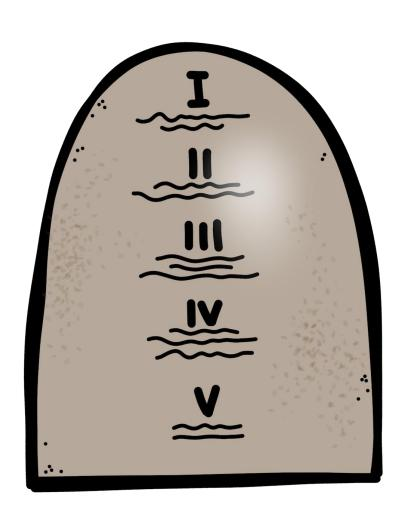
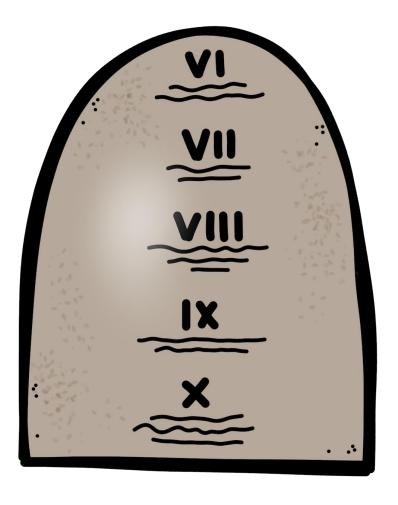
# SMALL STEPS IN THE WORD

# THE TEN COMMANDMENTS

A BIBLE LESSON FOR LITTLE LEARNERS











Thank you for your download! If you have any questions, feedback, or find an error that slipped through the editing process, please send me an e-mail to hello@poetprints.ca I love hearing from teachers and parents who use my resources!



#### - Rachel

#### YOU MAY

Use this product for personal use, in your own classroom, or as a part of a homeschool lesson.

Make enough copies for your own classroom or homeschool group.

Save this file to your school computer. Share this file on password-protected online services for your own students and children only.

Direct others who would like to use this resource to Poet Prints on Etsy or TPT where they can download it themselves OR purchase an additional license for them.

#### YOU MAY NOT

Benefit financially from this product in part or in whole. You may not use this product as part of a course taught on Outschool.

Copy or distribute this product for classrooms and homes other than your own.

Post any part of this file online for free or for sale. Including: unsecured blogs, shared drives, or cloud services.

Share or copy this product with others without purchasing an extra license or directing others to download it for themselves.

# Bible lessons The Brave Queen Click here to sign up for the Poet Prints newsletter and

instantly receive printable Bible lessons about Esther!

#### **CAN I POST THIS ONLINE?**

Are you posting this packet (or the digital version) to a secure platform that requires students to log in with a username and password?

Go ahead and upload it for your class! Proceed with caution for sites like Seesaw. Materials <u>may not</u> be uploaded into a public library.



Do not upload. You may not post any part of a resource for public access.

#### FONTS AND IMAGES BY...













#### Terms of Use

All rights reserved by Rachel Poetker (Poet Prints Teaching). This product is licensed for use solely by the purchaser. Copying for more than one teacher, multiple classrooms, a department, or a district is strictly prohibited. Putting any part of this product on the internet, even a personal or classroom website that is not securely password protected, is also prohibited. The content of this file cannot be edited, reproduced or used anywhere else without the written permission of the author. The graphics in this item are copyrighted and many not be extracted or used for your projects or given to anyone else. By purchasing this product you agree to the Terms of Use. Failure to comply is copyright infringement and a violation of the Digital Millennium Copyright Act (DCMA).

## The Ten Commandments





Hooray! This packet was designed to be an easy way to teach foundational Bible stories to preschoolers. Each lesson in this series is structured the same, and can be taught in about 20 - 30 minutes!

NOTE: This lesson requires access to a children's Bible. No Bible? Try printing out a simple version online, or finding one on YouTube.

step

O

#### Read the Bible story.

Gather your group together and read the story of Moses, and the ten commandments from your children's Bible. It may be split into two shorter stories. Read both.

<u>Discuss:</u> Where did God meet Moses? What did God give to Moses?

Why are these commandments important?

Can you name a few of the ten commandments?

step
2

# Do the

### Craft: 10 Commandments Cut and Glue

In this activity, students will cut and glue the ten commandments onto a stone tablet printable.

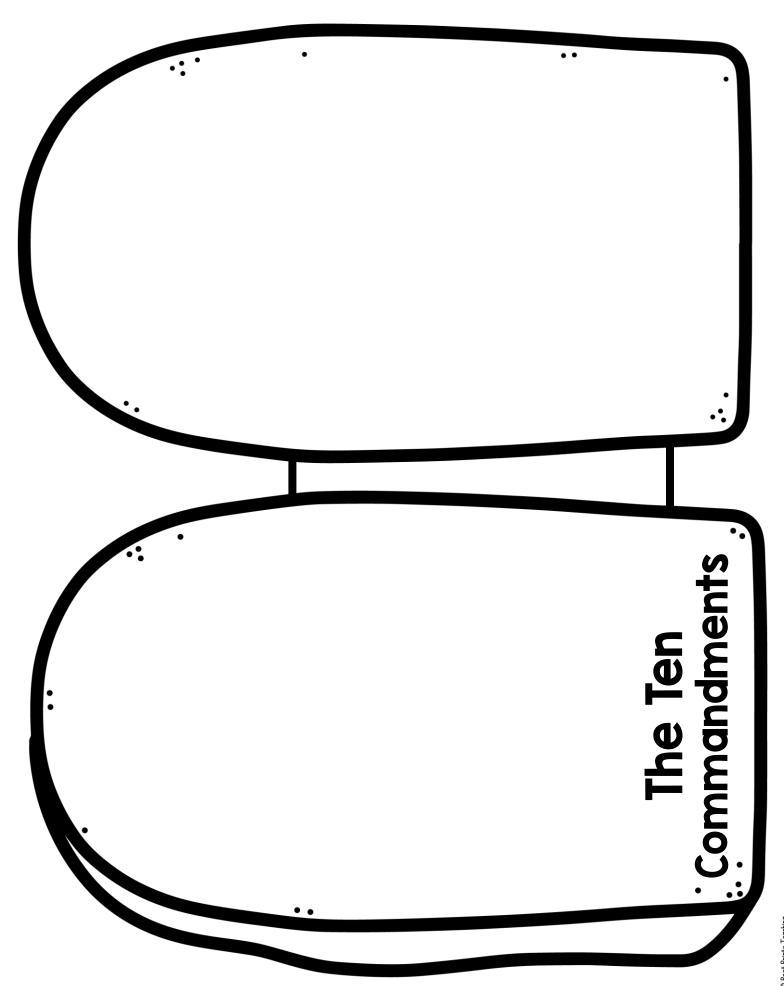


Before class begins, cut out a set of Ten Commandments squares for each student. Then, give each student a set of stone tablets. Glue each commandment onto the stone tablets.

step 3

#### Color the worksheet.


The 'Ten Commandments' coloring page is the perfect way to include parents in the lesson. The worksheet includes a picture to color, a verse from the story, and a simple takeaway for families to discuss at home.



Cut out each set of commandments. (This will likely have to be done by an adult).

Instruct students to glue each square on top of their stone tablets.





# THE TEN COMMANDMENTS



#### THE BIG IDEA...


God wants us to obey His commands.

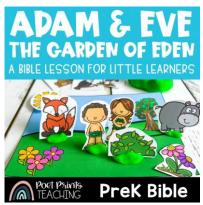
And God spoke all these words. Exodus 20:1 NIV


### MORE Bible UNITS FROM




#### More Preschool Bible (A series of 30 lessons!)









#### Bible Stories for Ist, 2nd, and 3rd Grades...









#### Character Education...









Bible Lessons for Bigger Kids...





